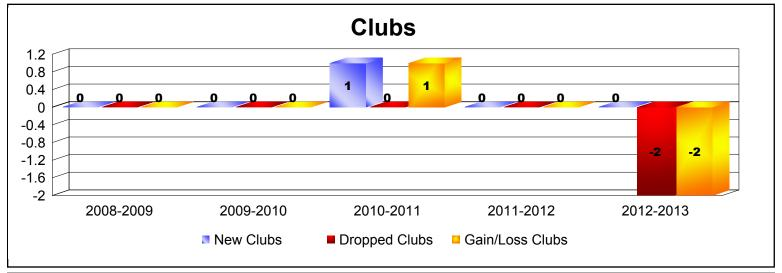
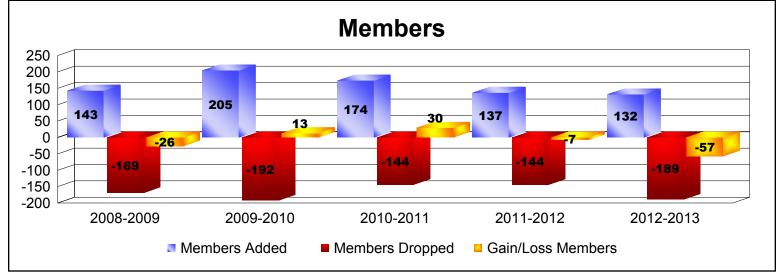
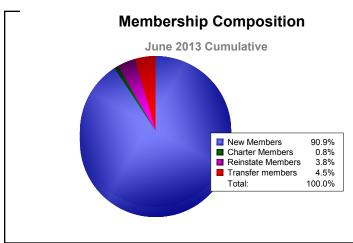
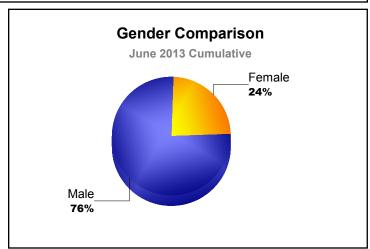
District 4 A3 As of June 2013 Cumulative

Year	New Clubs	Dropped Clubs	Gain/ Loss Clubs	New Members	Charter Members	Reinstate Members	Transfer Members	Total Member Added	Total Members Dropped	Gain/ Loss Members
2008-2009	0	0	0	130	0	7	6	143	-169	-26
2009-2010	0	0	0	185	0	8	12	205	-192	13
2010-2011	1	0	1	124	30	13	7	174	-144	30
2011-2012	0	0	0	122	0	9	6	137	-144	-7
2012-2013	0	-2	-2	120	1	5	6	132	-189	-57
Average	0	0	0	136	6	8	7	158	-168	-9









MBR0065 Page 1 of 1 9/12/2013 11:20:40AM